FSD Connects with the Construction Industry to Speed up Building Plan Processing and Acceptance Inspection of FSI

A briefing was conducted to the Construction Industry by FSD on 24 November 2017 with the attendance of AP, RFSIC and other building professionals/stakeholders as well as representatives from government departments. The presentation is now uploaded for the trade's reference. Apart from the enhancement measures taken by FSD, the main feature of the presentation includes a detailed analysis of real rejected cases for better illustration.

While the improvement measures adopted by FSD as given in the presentation may help expedite the process in part, cooperation from building professionals and the trade is no less important for ensuring the statutory procedures of processing GBPs and acceptance inspection of FSI are carried out in an efficient manner. Drawing from the experience in recent years, FSD has identified several areas in which the building professionals could contribute to speed up the process for a timely delivery of building projects, namely —

- (i) ensuring quality building plan submissions to avoid repeated rejections and re-submission due to avoidable errors and omissions in the plans;
- (ii) confirming the necessity of the adoption of performance-based approach at the early stage of the project and submitting relevant engineering reports to FSD for assessment and approval as soon as practicable. As it requires a considerable amount of time for FSD to assess, with due care and diligence, whether the fire safety standard under the performance-based approach is acceptable, bunching of voluminous fire-engineering reports towards the final stage is highly undesirable and would inevitably delay the project delivery; and
- (iii) ensuring FSI have been properly installed and tested in accordance with the requirements stipulated in the relevant Circulars and guidelines before submitting application to FSD for acceptance inspection.

FSD will, in collaboration with the trade, continue its endeavour to achieve swift processing of GBPs and efficient acceptance inspection of FSI, with a view to facilitating a shorter property development cycle.



FSD connects with the Construction Industry to speed up Building Plan Processing and Acceptance Inspection of FSI

24.11.2017

Welcoming Address

Assistant Director (Licensing and Certification)
Ir. LEUNG Kwun-hong

Flow of Presentation

- Processing of Building Plans
 - Deputy Chief Fire Officer (Fire Safety)
 Mr. CHAN Kam-fai
- Acceptance Inspection of FSIs
 - Deputy Chief Fire Officer (Licensing & Certification)
 Mr. CHENG Sui-on
- Q & A session

Deputy Chief Fire Officer (Fire Safety)

Mr. CHAN Kam-fai

Full scale review in 2014

Objectives

- Reduce processing time
- Increase approval rate

Consideration

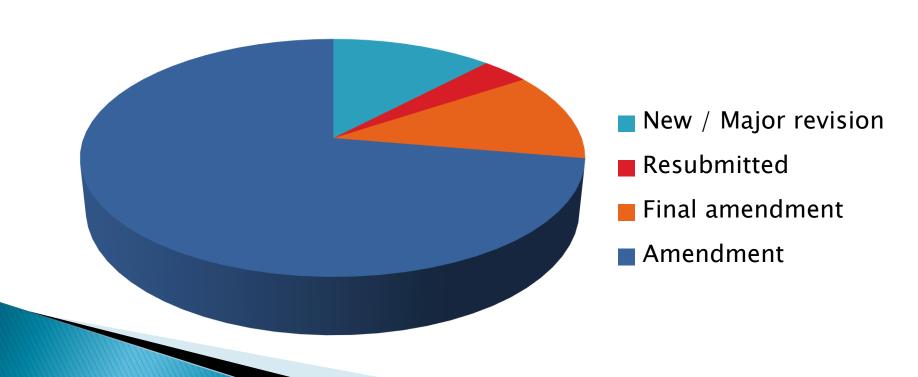
- Change to established procedures
- Resources implication
- Cooperation from the trade

Principle

▶ 100% detailed check to all submissions

1. Prioritization of submissions

Types of Submissions



1. Prioritization of submissions

- Two milestones in building projects
 - Commencement to works
 - Occupation Permit
- Top priority to:
 - New / Major submissions
 - Resubmitted submissions
 - Final Amendment submissions
- Normal priority to:
 - Amendment submissions

2. Open policy in plan amendment

- Increase approval rate
- Reduce abortive work

3. Case Officer System

Stage 1(2014) - Up to first approval

Stage 2 (2016) - Follow through building projects

4. Notification mechanism

- By Email FSD Case Officers notify BD Case Officer:
 - On receipt of submissions
 - Outcome of processing

5. 3-tier processing system

- Quality assurance
 - Accuracy
 - Consistency

6. Manpower

- Internal re-deployment
- Additional resources of 12 officers
- Employment of retired officers

7. Regular Liaison Meetings

- FSD / AP Liaison Meeting
- Fire Safety Standards Advisory Group meeting
- FSD / Association of Registered Fire Service Installation Contractor meeting

Processing of Building Plans 8. Technical seminars

► HK 香港建築師學會
The Hong Kong Institute of Architects

on 7 Oct 2017





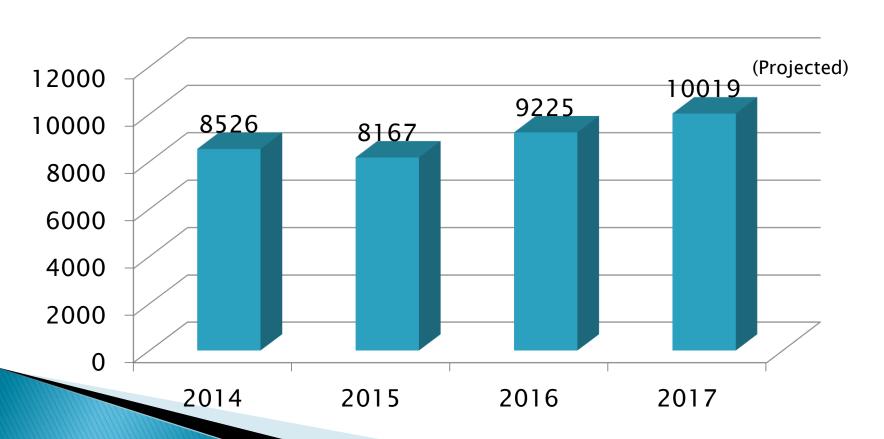
on 28 Nov 2017

HK SURVEYORS

in Jan 2018

Increasing Trend of GBP Submission

No. of GBP Submission Processed



1. Prioritization of submission

Priority	Type	2016	2017	Oct 2017
Тор	New/Major revision			100%
	Resubmitted			100%
	Final	100%	100%	100%
_	Amended			

2. Open policy in plan amendment

97% submissions were approved

Way Forward

Review is not one-off

- Monitor prospective workload;
- Evaluate manpower position

Submission Timeliness and Quality

Fire Engineering Report

- Adoption of Performance-based approach at time close to final stage
- Cause abortive work and late completion of projects


Amendment Plans

Bundle amendments

Quality

Samples of Recent GBP Submissions for Sharing

Example for Plan Amendment (Example 1)



Amendments to FS notes with multi-irregularities (15 nos.) during plan amendment

Example 2

Original Version (FS notes with multi-irregularities spotted by plan processing officer)

FIRE SERVICES NOTES

1) FIRE HYDRANT & HOSE REEL SYSTEM

CL 2/2017??

B) NO FIRE HYDRANT WILL BE PROVIDED.

 C) HOSE REEL TO BE PROVIDED FOR THE ENTIRE DEVELOPMENT AS SHOWN ON PLAN TO COVER 30M TO EVERY POINT.

2) MANUAL FIRE ALARM

A MANUALLY OPERATED FIRE ALARM SYSTEM WILL BE PROVIDED FOR BIFF ONLY AND WILL BE INCORPOBATED IN THE FHER SYSTEM IN ACCORDANCE WITH BS \$559-12502 + AS:2008 FSD CL 1/2009. ONE ACTIVATING POINT AND ONE AUDIO WARRING DEVICE TO BE LOCATED AT EACH HOSE REEL POINT-THIS ACTIVATING POINT SHALL INCLUDE FACILITIES FOR FIRE PUMP START AND AUDIOVISUAL WARRING DEVICE INTINITION WITHIN THE PREMISE.

3) PORTABLE EXTINGUISHERS

PORTABLE EXTINGUISHERS WILL BE PROVIDED.

UNV

4) EMERGENCY LIGHTING AND EXIT SIGN

EMERGENCY LIGHTING WILL BE PROVIDED TO ALL THE BIF AREA IN ACCORDANCE WITH 885256 PART 1:2011 & BS1838 : (1999)

EXIT SIGNS WILL BE PROVIDED TO ALL EXIT ROUTES FROM BIF IN ACCORDANCE WITH FSD CIRCULR LETTER NO. 5/2008.

5) FIRE DETECTION SYSTEM

 A) FIRE DETECTION SYSTEM SHALL BE PROVIDED TO ALL PLANT ROOMS AT BIF ONLY.

 FIRE DETECTION SYSTEM SHALL BE INSTALLED IN ACCORDANCE TO BSSR29-1-2009 + A2-2008 AND FSD CIRCULAR LETTER NO. 1/2000 AND 3/2010.

 A PIRE DETECTION ANNUNCIATOR PANEL SHALL BE PROVIDED AS INDICATED ON PLAN.

E) FIRE DETECTION SYSTEM AND FIRE ALARM SYSTEM SHALL BE CONNECTED TO FIRE SERVICES COMMUNICATION CENTRE BY DIRECT LINK.

6) VENTILATION /AIR CONDITIONING CONTROL SYSTEM

WHEN A VENTILATIONAIR CONDITIONING CONTROL SYSTEM TO A BUILDING IS PROVIDED, IT SHALL STOP MECHANICALLY INDUCED AIR MOVEMENT WITHIN A DESIGNATED FIRE COMPARTMENT.

7) EMERGENCY GENERATOR

EMERGENVY GENERATOR WILLINOT BE PROVIDED. HOWEVER, SECONDARY SUPPLY FOR ESSENTIAL SERVICES AND EMERGENCY LIGHTING WILL BE GIVEN UPSTREAM OF THE MAIN ELECTRICAL SWITCH OF EACH HOUSE

8) FLAME SPREAD

ALL LININGS FOR ACOUSTIC AND THERMAL INSULATION PURPOSES IN DUCTINGS AND CONCEALED LOCATIONS SHALL BE CLASS 1 OR 2 RATE OF SURFACE SPREAD OF FLAME AS PER BRITISH STRINBARD 479: PART 7 OR ITS INTERNATIONAL EQUIVALENT. OR BE BROUGHT UP TO THAT STANDARD BY USE OF AN APPROVED FIRE RETARDANT PRODUCT.

ALL LININGS FOR ACCUSTIC, THERMAL INSULATION AND DECORATIVE PURPOSES WITHIN PROTECTED MEANS OF ESCAPE SHALL BE OF CLASS 1 OR 2 RATE OF SURFACE SPREAD OF FLAME AS PER BRITISH STANDARD 476: PART 7 OR ITS INTERNATIONAL EQUIVALENT, OR BE BROUGHT UP TO THAT STANDARD ITY USE OF AN APPROVED FIRE RETARDANT PRODUCT:

9) DANGEROUS GOODS

ANY INTENDED STORAGE OR USE OF DANGEROUS GOODS AS DEFINED IN CHAPTER 250 OF THE LAWS OF HONG KONG SHLOULD BE NOTIFIED TO DIRECTOR OF FSD.

10) VISUAL FIRE ALARM SYSTEM

SERVICES COMMUNICATION CENTRE

VISUAL FIRE SYSTEM WILL NOT BE PROVIDED AS THE BUILDING IS SOLELY FOR PRIVATE USE.

11) SPRINKLER SYSTEM (ENHANCEMENT PROVISION)

 A) AUTOMATIC SPRINKLER SYSTEM WILL BE PROVIDED TO COVER ALL PARTS AT BY EXCEPT & M PLANT ROOMS, PIPE DUCTS, ELECTRICAL DUCTS AND LIFT LOBBY.

B) THE SPRINKLER SYSTEM IS CLASSIFIED AS ORDINARY HAZARD GROUP II.

C) THE AUTOMATIC SPRINKLER SYSTEM WILL BE PROVIDED AND INSTALLED IN ACCORDANCE WITH LPC RULES INCORPORATING BS EN

12845-2003 AND FSD CIRCULAR LETTER NO 3/2005 AND 3/2012

D) 1 NO, EACH OF 70 CU M SPRINKLER TANK TO BE PROVIDED FOR EACH OF THE HOUSE ON BY AS INDICATED ON PLANS, THE WATER

SUPPLY IS SINGLE END FEED.

E) A DIRECT LINK CONNECTION TO BE PROVIDED TO THE FIRE.

F) A SPRINKLER ANNUNICATOR PANEL TO BE PROVIDED AS

 SPRINKLER HEADS COVERING THE BIF SHALL OF FAST REPONSE TYPE.

H) SPRINKLER INLET SPRINKLER CONTROL VALVE, SPRINKLER PUMP TO BE PROVIDED AS INDICATED ON PLAN.

Example 2

FLAME SPREAD

ALL LININGS FOR ACQUISTIC AND THERMAL INSULATION PURPOSES IN DUCTINGS AND CONCEALED LOCATIONS SHALL BE CLASS 1 OR 2 RATE OF SURFACE SPREAD OF FLAME AS PER BRITISH STANDARD 478: PART 7 OR ITS INTERNATIONAL EQUIVALENT. OR 86 BROUGHT UP TO THAT STANDARD BY USE OF AN APPROVED FIRE RETARDART.

ALL LININGS FOR ACOUSTIC, THERMAL INSULATION AND DECORATIVE PURPOSES WITHIN PROTECTED MEANS OF ESCAPE SHALL BE OF

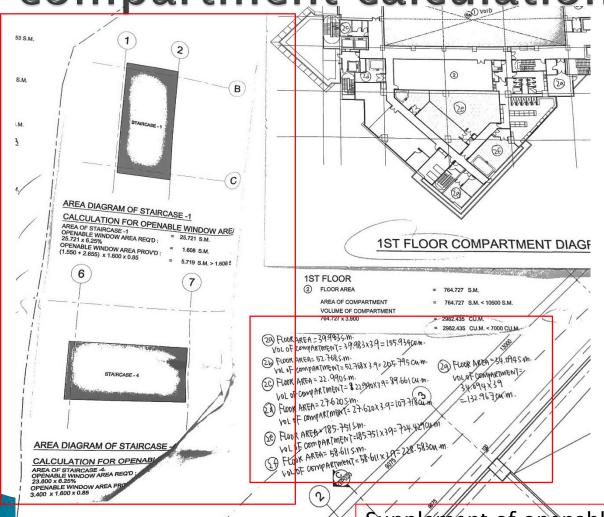
Amended
Version - AP's
representative
was allowed
to make
amendments
by pasting a
cover sheet at
FSD's office.

FIRE SERVICES NOTES STANDARD 476: PART 7 OR ITS INTERNATIONAL EQUIVALENT, OR SE FIRE-HYDRANT & HOSE REEL SYSTEM BROUGHT UP TO THAT STANDARD BY USE OF AN APPROVED FIRE 1 NO. EACH OF SCUIM. F.S. WATER TANK TO BE PROVIDED TO SERVE THE FIRE HYDRANT, HOSE REEL SYSTEM FOR EACH OF THE DANGEROUS GOODS ANY INTENDED STORAGE OR USE OF DANGEROUS GCODS AS NO FIRE HYDRANT WILL BE PROVIDED AS INDICATED ON PLANS DEFINED IN CHAPTER 295 OF THE LAWS OF HONG KOMG SHLOULD BE TIFIED TO DIRECTOR OF FSD. HOSE REEL TO BE PROVIDED FOR THE ENTIRE DEVELOPMENT SHOWN ON PLAN TO COVER 30M TO EVERY POINT, AN ACCUSO AND VISUAL FIRE ALARM SYSTEM MANUAL FIRE ALARM SUAL FIRE SYSTEM WILL NOT BE PREMIDED AS THE BUILDING IS ATMANUALLY OPERATED FIRE ALARM SYSTEM WILL BE PROVIDED FOR SOLELY FOR PRIVATE USE. 11) SPRINKLER SYSTEM (ENHANCEMENT PROVISION) ACCORDANCE WITH BS 5839-1:2002 + AS:2008 FSD CL 1/2009. ONE ACTIVATING POINT AND ONE AUDIO WARNING DEVICE TO BE LOCATED AUTOMATIC SPRINKLER SYSTEM WILL BE PROVIDED TO COVER AT EACH HOSE REEL POINT. THIS ACTIVATING POINT SHALL INCLUDE ALL PARTS AT LOST ONLY FOR HOUSE TAND ZWANGE ALL FLOORS FOR FACILITIES FOR FIRE PUMP START AND AUDIOVISUAL WARNING HOUSE 3 EXCEPT & M PLANTROOMS, PIPE DUCTS, ELECTRICAL DEVICE INITIATION WITHIN THE PREMISES DUCTS AND LET LOSSY b PORTABLE EXTINGUISHERS THE SPRINKLER SYSTEM IS CLASSIFIED AS ORDINARY HAZARD CROUP II FOR LGF, FIGURE 123 3AND ORDINARY HAZARD GROUP I PORTABLE EXTINGUISHERS WILL BE PROVIDED. EMERGENCY LIGHTING AND EXIT SIGN THE AUTOMATIC SPRINK, ER SYSTEM WILL BE PROVIDED AND INSTALLED IN ACCORDANCE WITH LPC RULES INCORPORATING 89 EN EMERGENCY LIGHTING WILL BE PROVIDED TO ALL THE BAF AREA IN 12845:2003 AND FSD CIRCULAF LETTER NO.3/2009 AND 3/2012. ACCORDANCE WITH 8S5266 PART 1:2011 & BS1838 : 1999 D) 1 NO EACH OF 20 COM EPRINKLER TANK TO BE PROVIDED FOR EACH OF THE HOUSE ON BY AS INDICATED ON PLANS. THE WATER EXIT SIGNS WILL BE PROVIDED TO ALL EXIT ROUTES FROM BY IN SUPPLY IS SINGLE END FEED. I NO END OF 105 CO IN SPRINCER TANK TO BE PRINT DED FOR ENCY OF HOUSE ACCORDANCE WITH ESD CIRCULA LETTER NO. 5/2008 FIRE DETECTION SYSTEM A DIRECT LINK CONNECTION TO BE PROVIDED TO THE FIRE FIRE DETECTION SYSTEM SHALL BE PROVIDED TO ALL PLANT SERVICES COMMUNICATION CENTRE ROOMS AT BUT ONLY CAR PARKING AREAS, STRONG GOOM AND SAFE DERSH A SPRINKLER ANNUNICATOR PANEL TO BE PROVIDED AS INDICATED ON PLAN. FIRE DETECTION SYSTEM SHALL BE INSTALLED IN ACCORDANCE TO 855839-1:2002 + A2:2008 AND FSD CIRCULAR LETTER NO.1/2009 AND SPRINKLER HEADS COVERING THE LIGHT SHALL OF FAST A FIRE DETECTION ANNUNCIATOR PANEL SHALL BE PROVIDED SPRINKLER INLET, SPRINKLER CONTROL VALVE, SPRINKLER PUMP TO BE PROVIDED AS INDICATED ON PLAN. FIRE DETECTION SYSTEM AND FIRE ALARM SYSTEM SHALL BE 42) STREET FIRE HYDRANT SYSTEM CONNECTED TO FIRE SERVICES COMMUNICATION CENTRE BY DIRECT LINK A 245m3 STREET FIRE HYDRANT TANK WITH DUTY AND STANDBY FIXED FIRE PUMPS TO BE PROVIDED AS INDIGATED ON PLANS. VENTILATION /AIR CONDITIONING CONTROL SYSTEM STREET FIRE HYDRANT SHALL BE CAPABLE OF DELIVERING WHEN A VENTILATION/AIR CONDITIONING CONTROL SYSTEM TO A 4000LM OF WATER AT A MININUM OF 170KPA WITH 2 OUTLETS-BUILDING IS PROVIDED, IT SHALL STOP MECHANICALLY INDUCED AIR OPERATING SIMULTANEOULY TO BE PROVIDED AS INDICATED ON-MOVEMENT WITHIN A DESIGNATED FIRE COMPARTMENT. EMERGENCY GENERATOR EMERGENCY GENERATOR WILL NOT BE PROVIDED. HOWEVER, SECONDARY SUPPLY FOR ESSENTIAL SERVICES AND EMERGENCY LIGHTING WILL BE GIVEN UPSTREAM OF THE MAIN ELECTRICAL SWITCH OF EACH HOUSE.

Recent Observations

- Common irregularities encountered
 - Omission of mandatory EVA requirements
 - Omission of window / compartment calculations
 - Fire Service Notes not tally with the building use
 - Omission of major FSIs
 - Omission of previous amendments

Omission of window / compartment calculations



Supplement of openable windows and compartment calculation during plan amendment

Proposal:

A 24-storey domestic building with clubhouse on top of a 3-level podium used as shops, restaurants and bank

nor

_{rec} A 24-storey domestic building with clubhouse on top of a 3-level podium used as shops, restaurants and bank

Minimum Fire Service Installations and Equipment (April 2012 Version) (the Code):-

- (i) Fire service installations or equipment shall be provided in accordance with paragraphs 4 14 4 23 and 4 31 of the Code
- (ii) A proper set of FS Notes that tally with the layout plans shall be provided:
- (iii) All duplicated contents in FS Notes shall be erased;
- The stated occupancy for the design of sprinkler hazard group does not (iv) tally with the information provided on plans;
- The set of FS inlet and sprinkler inlet shall be relocated to a prominent (v) position on the exterior of the building.

FIRE DETECTION AND ALARM SYSTEM

A FIRE DETECTION AND ALARM SYSTEM WILL BE PROVIDED FOR THE ENTIRE PODIUM AND BASEMENT AREA NOT COVERED BY AUTOMATIC SPRINKLER SYSTEM IN ACCORDANCE WITH THE FSD CIRCULAR LETTER

NO. 1/2009, NO. 3/2010, NO. 2/2012 AND BS 5839-1 : 2002 + A2 : 2008 FOR AUTOMATIC FIRE ALARM INSTALLATION. 3.2 A MANUAL FIRE ALARM INCORPORATED IN THE FH/HR SYSTEM WILL BE PROVIDED FOR PODIUM.



SCALE 1: 200

	erre Berraining die				
		SCHEDU	JLE	OF REQUIREMEN	VT
	THE ENGLISH OF THE EMERGENCE GENERATOR ROUM IS SHOWN ON THE PLANS.	STOREY	1	LOCATION	1115
سام	8.0 EMERGENCY LIGHTINGS		Z	JUNE / USE	U.F
	8.1 EMERGENCY LIGHTING SHALL BE PROVIDED AND INSTALLED IN ACCORDANCE WITH BS526 ENTIRE DEVELOPMENT AND ALL EXIT ROUTES LEADING TO GROUND LEVEL. 8.2 EMERCENCY LIGHTING SHALL NOT BE PROVIDED TO CABLE DUCTS, PIPE DUCTS, TELEPHORM OF STREET OF A PERIOD OF NOT LEVEL BY A CENTRAL BATTERY DC SUPPLY OR A DEDICATED VPS SYSTEM.		ARTA	No Cinema!!!	
	8.2 EMERCENCY LICHTING SHALL NOT BE PROVIDED TO CABLE DUCTS, PIPE DUCTS, TELEPHO		NO.		
	BY A CENTRAL BATTERY DO SUPPLY OF A DEDICATED YES SYSTEM A PERIOD OF NOT L		2		\Box
	STA CENTRAL BATTERT DC SUPPLY OR A DEDICATED VPS SYSTEM. 7	TOWER (TYPICAL)	-	ALL FLAT UNITS (LARGEST TYPICAL FLOOR)	
	9.0 EXIT SIGNS AND DIRECTIONAL SIGN	3/F	-	MUSIC ROOM	
	9.1 SUFFICIENT EXIT SIGNS AND DIRECTIONAL SIGNS SHALL BE PROVIDED AS INDICATED ON DI			COMPUTER ROOM	
	H.K.F.S.D. REQUIREMENTS SO THAT ALL EXIT ROUTES WITHIN THE PREMISE ARE CLEARLY			GYM	
	9.2 ALL EXIT SIGNS AND DIRECTIONAL SIGNS WILL BE BACKED UP BY EMERGENCY GENERATOF SELF—CONTAINED BATTERY.			POOL DECK	
	January British.			SWIMMING POOL	
	10.0 FS CONTROL CENTRE	2/F	C	BANK OFFICE	
	10.1 THE FS CONTROL ROOM AT G/F AND 6/F AS INDICATED ON PLANS WILL BE APPLIED AS THE			ARCADE	
VIA			1	BANK	
MIC	11.0 VENTILATION / AIR—CONDITIONING CONTROL (VAC) SYSTEM			STORE	
	11.0 <u>VENTILATION / AIR-CONDITIONING CONTROL (VAC) SYSTEM</u> 11.1 THE VENTILATION / AIR CONDITIONING CONTROL SYSTEM WILL BE PROVIDED TO STOP MEDITIONING CONTROL SYSTEM WILL BE PROVIDED TO STOP WILL BE PROVIDED TO STOP WILL BE STOP WITH THE SYSTEM WILL BE PROVIDED TO STOP WITH THE SYSTEM WILL BE STOP WITH THE SYSTEM WILL BE STOP WITH THE SYSTEM WILL BE STOP WITH THE SYSTEM	1/F	В	BANK	
11.2 ALL PLANT ROOM WITH LOUVERS FACING THE PRIVA	A DESIGNATED THE COMPANIMENT IN ACCURDANCE WITH THE HIKE CIT DECIDEMENTS I			BANK OFFICE	
	UPON ACTUATION OF THE PLANT ROOM MULTI-SENSOR DETECTORS.			ARCADE	
bT Lt2.0 FIRE DIRECT LINK				RESTAURANT	
				KIT	
" 12	1 FIRE ALARM SIGNALS INCLUDING DETECTORS, SPRINKLER FLOW SWITCHES AND BREAKGLASS UNI			FLAT ROOF (DINNING AREA)	
	COMMUNICATION CENTRE VIA A FIRE SERVICES DIRECT TELEPHONE LINE.		А	BANK	
13,	OTHER REQUIREMENTS FOR ELECTRICAL AND MECHANICAL SYSTEM			SHOP 01	
				SHOP 02	
				SHOP 03	
			I	and an incident and an inciden	

10.0 FS CONTROL CENTRE

10.1 THE FS CONTROL ROOM AT G/F AND 6/F AS INDICATED ON PLANS WILL BE APPLIED AS THE FS CONTROL CENTRE.

11.0 VENTILATION / AIR-CONDITIONING CONTROL (VAC) SYSTEM

11.1 THE VENTILATION / AIR CONDITIONING CONTROL SYSTEM WILL BE PROVIDED TO STOP MECHANICALLY INDUCED AIR MOVEMENT WITHIN A DESIGNATED FIRE COMPARTMENT IN ACCORDANCE WITH THE H.K.F.S.D. REQUIREMENTS.

11.2 ALL PLANT ROOM WITH LOUVERS FACING THE PRIVATE LANE, ALL RELEVANT PLANT ROOM VENTILATION SYSTEM SHALL BE SHUT DOWN UPON ACTUATION OF THE PLANT ROOM MULTI-SENSOR DETECTORS.

12.0 FIRE DIRECT LINK

12.1 FIRE ALARM SIGNALS INCLUDING DETECTORS, SPRINKLER FLOW SWITCHES AND BREAKGLASS UNTIL WILL BE LINKED TO THE FIRE SERVICES COMMUNICATION CENTRE VIA A FIRE SERVICES DIRECT TELEPHONE LINE.

13.0 OTHER REQUIREMENTS FOR ELECTRICAL AND MECHANICAL SYSTEM

13.1 INDEPENDENTLY POWERED GENERATORS OF SUFFICIENT ELECTRIAL CAPACITY TO MEET THE ESSENTIAL SERVICES FOR TOWER AND PODIUM WILL BE PROVIDED AT 6/F.

13.2 ELECTRICAL CIRCUITS WILL BE PROVIDED BY MINIATURE CIRCUIT BREAKERS OR HRC CARTRIDGE FUSES.

13.3 SELF-CONTAINED EMERGENCY LIGHTING WITH 2-HOUR BATTERY BACK-UP WILL BE PROVIDED IN ACCORDANCE WITH BS 5266 PART 1: 20 AND BS EN 1838: 2013 THROUGHOUT THE ENTIRE PODIUM AND ALL EXIT ROUTES LEADING TO GROUND I FVFI

Fire Control Centre was located on G/F only, instead of on 6/F.

Spr

2.0 AUTOMATIC SPRINKLER SYSTEM

2.1 THE AUTOMATIC SPRINKLER SYSTEM WILL BE PROVIDED IN ACCORDANCE TO FSD CIRCULAR LETTER NO. 3/2006, 3/2012 AND LPC RULES INCORPORATING BS EN 12845: 2003.

2.2 THE HAZARD CLASSIFICATION IS ORDINARY HAZARD GROUP I.

2.3 INDEPENDENT AUTOMATIC SPRINKLER SYSTEM WILL BE PROVIDED TO SERVE TOWER'S OPEN KITCHEN TOGETHER WITH 3/F CLUB HOUSE.

2.4 THE 3/F CLUB HOUSE & TOWER SPRINKLER SYSTEM SHALL EQUIPPED WITH A 54,000L SPRINKLER WATER TANK ON 6/F. SPRINKLER PUMP ROOM AS SHOWN ON PLAN.

2.5 THE TOWER SPRINKLER SYSTEM SHALL EQUIPPED WITH A 54,000L SPRINKLER WATER TANK ON 6/F.

SPRINKLER PUMP SETS (DUTY & STANDBY)SHALL BE PROVIDED ON R/F. SPRINKLER PUMP ROOM AS SHOWN ON PLAN.

2.6 SPRINKLER CONTROL VALVES AND INLETS WILL BE PROVIDED AT G/F AT POSITIONS AS INDICATED ON DI ANS

2.7 A SPRINKLER ANNUNCIATOR PANEL TO BE PROVIDED AT FIRE CONTROL

2.8 THE ALARM OF AUTOMATIC SPRINKLER SYSTEM WILL BE CONNECTOR (F.S.C.C.) USING THE SAME DIRECT LINE PROVIDED FOR THE

2.9 THE SPRINKLER SYSTEM WILL BE PROVIDED TO COVER THE

Refuge areas stated on FS notes but no Refuge Floor on plan!!!

4.6 STANDARD FSD REQUIREMENT FOR TRANSFORMER ROOM,
WILL BE COMPLIED WITH.

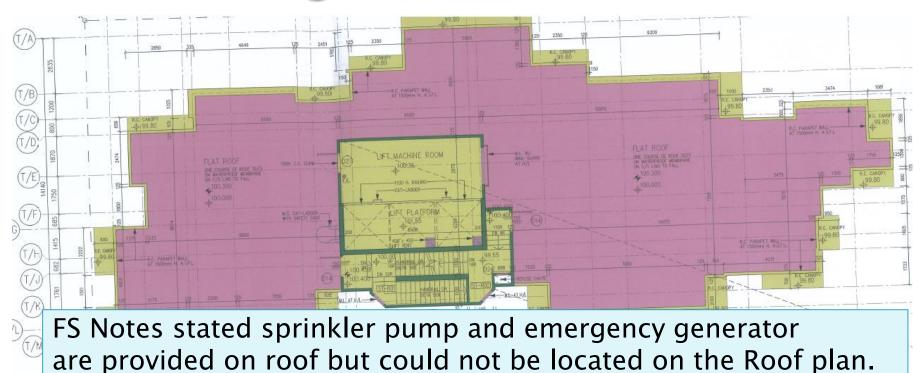
WILL BE COMPLIED WITH.
4.7 LIFT MARKED "A" ON PLANS WILL BE ARRANGED AS FIREMAN'S LIFT.

4.8 SELF-CONTAINED EMERGENCY LIGHTING WITH 2-HOUR BATTERY BACK-UP INSTALLED IN ACCORDANCE WITH BS5266 PART I: 2011 AND BS EN 1838: 2013 SHALL BE PROVIDED TO ALL STATECASE, PASSAGES AND PUBLIC AREAS INCLUDING LIFT LORRIES ON ALL FLOORS AND REFUGE AREAS IN THE RESIDENTIAL TOWER & CLUB HOUSE.

ANY INTENDED STORAGE OR USE OF DANGEROUS GOODS AS DEFINED IN CHAPTER 295 OF THE LAWS OF HONG KONG SHOULD BE NOTIFIED TO THE DIRECTOR OF FIRE SERVICES.

4.10 A SECONDARY ELECTRICAL SUPPLY FROM EMERGENCY GENERATOR AT R/F AT LOCATION AS

INDICATED ON PLANS WILL BE PROVIDED TO MAINTAIN ALL ESSENTIAL SERVICES OF PODIUM AND THE RESIDENTIAL TOWER (I.E. LIGHTING FOR ALL ESCAPE PASSAGE AND STAIRCASES, ILLUMINATION OF ALL EXIT SIGNS, OPERATION OF FIRE PROTECTION SYSTEMS, LIFT HOMING FOR ALL NON-FIREMAN'S LIFTS AND FIREMAN'S LIFTS)IN THE EVENT OF MAINS POWER FAILURE.



ROOF PLAN

16.53 x 11.68 英时

Omission of previous amendments indicated in the reply letter

in and clearly noted on your plans before the required certificate to be issued: -

- Amendment in last submission should be incorporated;
- (ii) Fire detection system should be provided to E&M plant rooms;
- (iii) Sprinkler system should be provided with water tank of 124 cu. metre; and
- (iv) Pressurization of staircase should be provided unless the aggregate area of openable windows of the rooms/units of the building exceed 6.25% of the floor area of those rooms/units, calculated on a floor by floor basis.

I should be grateful if you would re-submit two sets of plans incorporating the above requirements through the Centralized Processing System to this Department for formal approval. Meanwhile, one set of the plans is retained for record. The other set is ready for your collection at the New Projects Division, Fire Services Headquarters Building, 10th floor, No. 1, Hong Chong

Amendments made in previous submission were not incorporated in the re-submission, plan rejected.

building plan(s). Your attention is invited to paragraph 4 of Appendix B of PNAP ADM-2 (Rev. 5/2011) in that if you do not collect the building plan(s) within 3 months from the date of this letter, the uncollected plan(s) will be deemed to be no longer required by you and will be disposed of without further notification.

Re-submission required

The building plans in respect of the above project have been examined and Fire Services Certificate (F.S. 161) under Section 16(1)(b) of the Buildings Ordinance cannot be issued due to non-compliance with the following requirements in accordance with the current Code of Practice for Minimum Fire Service Installations and Equipment (April 2012 Version) (the Code):-

- Fire service installations or equipment shall be provided in accordance with paragraphs 4.15 and 4.26 of the Code;
- (ii) The designed Hazard Group of the sprinkler system shall be stated clearly in FS Notes;
- (iii) The sprinkler tank size shall be provided in accordance with the LPC Rules incorporating BS EN 12845:2003 and the FSD Circular Letter 3/2006 for the designed Hazard Group;
- (iv) The sprinkler inlets and sprinkler valve shall be indicated on plans;
- (v) The FS tank shall be indicated on plans;
- (vi) Intermediate booster pumps shall be provided for building where the height between the topmost hydrant and the lowest FS inlet is in excess of 60m:

A series of uncorrectable irregularities, plan rejected.

4/4V12, and

 (ix) The set of FS inlet near Hung To Road shall be relocated to a prominent position on the exterior of the building;

Please also be reminded that EVA provision shall comply with the Code of Practice for Fire Safety in Buildings 2011 and APP-136 – Building (Planning) Regulation 41D Emergency Vehicular Access.

Acceptance Inspection of FSIs

Deputy Chief Fire Officer (Licensing & Certification)

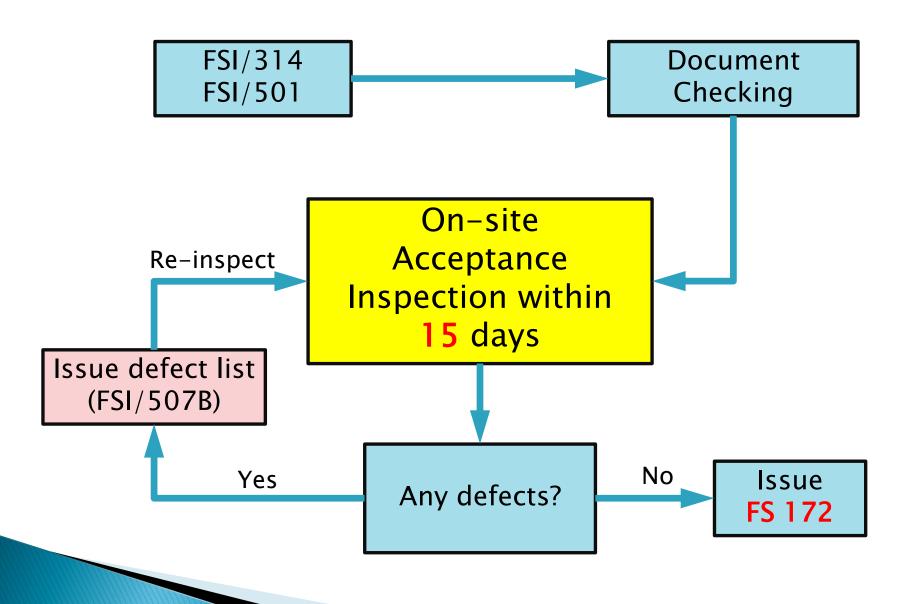
Mr. CHENG Sui-on

Procedures for Acceptance Inspection of FSIs

- Experience Sharing
 - Documentary Submission
 - FSI Acceptance Inspection

Way forward

Workflow for FSI Acceptance Inspection



FSD Circular Letter No. 1/2015

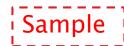
- □ Form FSI/501 : Application Form
- Form FSI/314 with two sets of as-fitted FSI layout plans*
- Testing and Commissioning (T&C) Checklists
- FSIs Equipment List & relevant supporting documents

* Smoke Control Systems required prior approval

Form FSI/501 - Part A sign by RFSIC

91111 1 91/ 3 0	or rait it sign by it sie	
	ons / equipment have been installed at (address of premises) ilding, No. 28 Happy Lane, Lamma Island	Sample
have b	peen installed	
installations / equipm (Rev. 08) dated	vork was completed on	of FSI/314 rking order.
-	nat such installations / equip	
Name in Full: Char (Class 1 & 2) Signature:	have been inspected and are in efficient working ord	
Registration no. : Ro	C1/ 8899 RC2/ 8899 RC3/ 7788 Office Chop:	
Dale . 0//10/201/	Office Chop .	4

Form FSI/501 - Part B sign by AP



Part B : I, Lee Mei Lai , Authorized Person, certify that the above

installations have been installed in accordance with the approved building plans stamped by FSD

on 1/8/2017 & 2/10/201/ and, in my opinion they are ready for inspection

The Fire Service Completion Advice from Water Supplies Department in respect of

Fire Service Installations (*copy attached) requiring Government water mains connection has

certify that installations have been installed

service with normal telephone provision pending the connection of direct telephone link for the fire service installation(s) is attached herewith.

in accordance with the approved building plans

telephone no. 33445500 for collection.

I also certify that the building gross foor area as defined under the Buildings

Ordinance is 12,340 m and the type of building is -domestic / non-domestic.*

Office name : Lee

Office address:

ready for inspection

I.: 33445566

Hong Kong Island

Signature of Authorized Person:

Full Name of Authorized Person : (Rev. 01/2012)

Lee Wei Lai

Date: 07/10/2017

Form FSI/314 - Part I sign by AP

FSI/314



To: Director of Fire Services

Fire Service Installation Plans for Building at

certify that the fire service installation plans

Part I

This is to certify that the attached fire service installation plans are identical to the building plans approved by

you on 01/08/2017 . Your file reference is *FP 8/43/

12345

identical to the building plans approved

Part II

This is to certify that the details and specifications of all installations shown on the attached fire service installation

Form FSI/314 - Part II sign by RFSIC

This is to certify that the details and specifications of all installations shown on the attached fire service installation plans are as prescribed by the Fire Services Department and in accordance with the relevant Rules and Codes of Practice as listed below :-Rules of Fire Offices' Committee for : Automatic Sprinkler Installations (29th Edition) certify that the details and specifications of all installations Codes of National Fire Protection Association for: Carbon Dioxide Extinguishing Systems (Standard 12) Clean Agent Fire Extinguishing Systems (Standard 2001) Water Spray Fixed Systems for Fire Protection (Standard 15) Codes of Practice for Minimum Fire Service Installations and Fanisment Fire are as prescribed by FSD Relevant Rules and Codes of Practice Stancase Fressurization installations Others Visual Fire Alarm System, Street Fire Hydrant System Signed Date 07/10/2017 Full Name of FSI Contractor/Consultant ABC Engineering Company Limited

Application for Acceptance Inspection

Years	FSI/501	No.	%
2016	received	560	_
	rejected	184	33
	withdrawn	62	11
2017*	received	508	_
	rejected	137	27
	withdrawn	68	13

^{*} From Jan to Oct

Reasons for Application Rejection

ltems	2016		2017	
Items	No.	%	No.	%
Incomplete / Mistakenly-filled Form	85	46	64	47
Outstanding/Incomplete T&C Checklist	73	40	54	39
Outstanding/Incomplete Equipment List or Supporting Documents	26	14	19	14
Total:	184	-	137	_

Incomplete Input of Form FSI/501

- FSIs System not listed out /specified
- No approved GBP date
- Missing AP/RFSIC Name
- AP signature date earlier than FSI completion date
- Date of GBP not tally with approved one
- Not an original signature

Outstanding/Incomplete T&C Checklists

- Actuation Devices and Operation of Fire Shutter
- CO₂/Clean Agent Extinguishing System
- Emergency Generator Installation
- Fire Detection and Fire Alarm System
- Fire Hydrant and Hose Reel System
- Staircase Pressurization System
- Street Fire Hydrant System

Outstanding/Incomplete Equipment List or Supporting Documents

- Without signature on the list
- Missing information of systems or equipment
- Non-FSI load to emergency generator
- Approval of fuel tank room
- Insufficient FSI plans

Factors making Acceptance Inspection/ Functional Test IMPOSSIBLE

- Electricity power supply for FSIs unavailable
- Water for water-based FSIs unavailable*
- Incomplete installation of FSIs
- Numerous defects of FSIs

* Functional test continues if temporary water supply available

Factors making Acceptance Inspection/ Functional Test IMPOSSIBLE

- Incomplete building works
 - e.g. missing of fire doors for staircase pressurization system
- Temporary structures
 - e.g. blockage of sprinkler heads by working platform





x Incomplete pipework of sprinkler system



x Incomplete pipework of sprinkler system



x Blockage of sprinkler head



x Incomplete installation of concealed type sprinkler head




x Unavailable secondary power supply for FSIs and incomplete installation of supply power meter



Unavailable secondary power supply for FSIs and incomplete installation of emergency generator




x Incomplete installation of smoke detectors




x Incomplete installation of audio/visual alarms system



x Incomplete Installation of FSIs



x Improper installation of FSIs




x Improper installation of emergency lighting

FSI Acceptance Inspection

Discrepancies noted:

- > Issue Inspection report
- List all the defective/ outstanding items for rectifications/ clarifications
- Re-inspection
 First-come, first-served
 ASAP



Way forward

Streamline the process of acceptance inspection

- Pre-inspection meeting with AP & RFSIC
 - On need basis
 - Documents checking
 - Formulation of inspection schedule

Way forward

Prepare Inspection checklist for consistency of FSI acceptance

- FS Certificate
 - Amendments of building plans
 - Further document submissions

Way forward

Regular seminars for the trade, e.g. HKIA, FSIC & HKIE

> FAQ & Video in FSD website

> Letter to FSIC on FSD Circular Letter No.1/2015

Facilitation by AP / RFSIC

✓ Observe FSD Circular Letter 1/2015

Ensure Site Readiness and Safety

Adopt Prescriptive Design Approach

 Provide Early Submission for Fire Engineering Design

Thank You